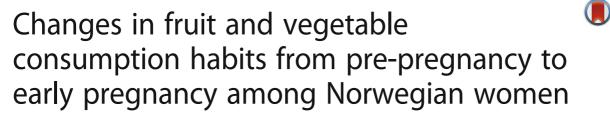
## BMC Pregnancy and Childbirth

## **RESEARCH ARTICLE**

**Open Access** 

CrossMark



Marianne Skreden<sup>1\*</sup>, Elling Bere<sup>1</sup>, Linda R. Sagedal<sup>2,3</sup>, Ingvild Vistad<sup>2,3</sup> and Nina C. Øverby<sup>1</sup>

## Abstract

**Background:** A healthy diet is important for pregnancy outcome and the current and future health of woman and child. The aims of the study were to explore the changes from pre-pregnancy to early pregnancy in consumption of fruits and vegetables (FV), and to describe associations with maternal educational level, body mass index (BMI) and age.

**Methods:** Healthy nulliparous women were included in the Norwegian Fit for Delivery (NFFD) trial from September 2009 to February 2013, recruited from eight antenatal clinics in southern Norway. At inclusion, in median gestational week 15 (range 9–20), 575 participants answered a food frequency questionnaire (FFQ) where they reported consumption of FV, both current intake and recollection of pre-pregnancy intake. Data were analysed using a linear mixed model.

**Results:** The percentage of women consuming FV daily or more frequently in the following categories increased from pre-pregnancy to early pregnancy: vegetables on sandwiches (13 vs. 17%, p < 0.01), other vegetables (11 vs. 14%, p = 0.01), fruits (apples, pears, oranges or bananas) (24 vs. 41%, p < 0.01), other fruits and berries (8 vs. 15%, p < 0.01) and fruits and vegetables as snacks (14 vs. 28%, p < 0.01). The percentage of women who reported at least daily consumption of vegetables with dinner (22% at both time points) was stable. A higher proportion of older women increased their consumption of vegetables and fruits as snacks from pre-pregnancy to early pregnancy compared to younger women (p=0.04).

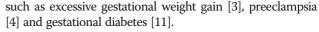
**Conclusions:** We found an increase in the proportion of women consuming FV daily or more frequently from pre-pregnancy to early pregnancy.

**Trial registration:** ClinicalTrials.gov database, NCT01001689. https://clinicaltrials.gov/ct2/show/ NCT01001689?term=NCT01001689&rank=1.

Keywords: Fruits, Preconception, Pregnancy, Vegetables

## Background

Maternal diet pre-conception and during pregnancy may influence pregnancy outcome [1-5], and the future health of mother and child [6-8]. Plant-based dietary patterns which contain a variety of fruit and vegetables (FV) are associated with reduced risk of congenital anomalies [9], preterm birth [3], and more favourable foetal growth [1-3,5, 10], as well as lower frequency of maternal complications



Because of their high content of micronutrients, fibre and other bioactive compounds such as phytochemicals [12], FV are essential parts of a healthy and balanced diet. Thus, increasing the consumption of FV is an important public health goal [13, 14]. The Norwegian National Health Authorities advocate a dietary pattern rich in FV to the general population as well as to pregnant women. They recommend a minimum daily intake of five servings or 500 g of FV, of which at least one half should be vegetables [15]. Although there has been an increase in the

© The Author(s). 2017 **Open Access** This article is distributed under the terms of the Creative Commons Attribution 4.0 International License (http://creativecommons.org/licenses/by/4.0/), which permits unrestricted use, distribution, and reproduction in any medium, provided you give appropriate credit to the original author(s) and the source, provide a link to the Creative Commons Public Domain Dedication waiver (http://creativecommons.org/publicdomain/zero/1.0/) applies to the data made available in this article, unless otherwise stated.



<sup>\*</sup> Correspondence: marianne.skreden@uia.no

<sup>&</sup>lt;sup>1</sup>Department of Public Health, Sports and Nutrition, University of Agder, PO Box 4224604 Kristiansand, Norway

Full list of author information is available at the end of the article

intake of FV over the last decades in Norway [16], large differences in intake of FV are described across different population groups [17]. Despite public health recommendations [15], only 15% of Norwegian women were found to achieve the recommended amount of 250 g vegetables per day, whereas 41% reported to have an intake of at least 250 gram of fruit (including 100 ml of fruit juice) in a national survey conducted in 2010–2011 [17]. Furthermore, in the Norwegian Mother and Child Cohort Study (MoBa), only 33 and 7% of participating pregnant women reported reaching the recommended intake of fruits and vegetables, respectively [18]. The gap between recommendations and actual consumption is a global concern, both in low- and middle -income countries [19], and in more affluent parts of the world [18–20].

Several longitudinal studies have reported that overall dietary patterns remain relatively stable from prepregnancy and throughout pregnancy [21, 22]. However, women are known to increase their intake of fruits [21, 23, 24] from pre-pregnancy to the first half of pregnancy, whereas reports in changes in vegetables consumption are mixed [21, 23, 24]. Both the nutritional state in which women enter pregnancy and nutrition in pregnancy may influence pregnancy outcome and the health of the next generation. It is therefore important to identify particular groups of women with poor dietary habits, in order to provide more targeted interventions. The main aim of the present study was to explore the changes from pre-pregnancy to early pregnancy in consumption of FV, and to describe associations with maternal educational level, BMI, and age.

## Methods

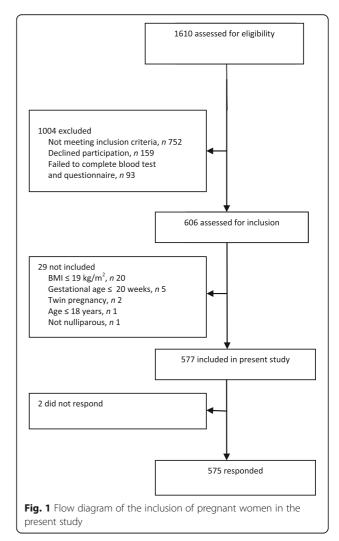
## Population and study design

The present paper is based on data from the Norwegian Fit for Delivery (NFFD) study [25]. The NFFD is a randomised, blinded controlled trial performed in southern Norway. The intervention was a combination of antenatal counselling on diet and physical activity. The main aims of the NFFD trial are to examine the effect of the intervention on maternal gestational weight gain and postnatal weight retention, glucose regulation during pregnancy, newborn birth weight and the incidence of operative deliveries. The NFFD trial has previously been described in detail [25]. Between September 2009 and January 2013 midwives at eight local antenatal clinics consecutively recruited pregnant nulliparous women. Other eligibility criteria were age  $\geq$ 18 years, singleton pregnancy at  $\leq 20 + 6$  weeks of gestation, pre-pregnancy BMI  $\ge$  19.0 kg/m<sup>2</sup>, that the woman was fluent in Norwegian or English and was able to provide informed consent. Exclusion criteria were on-going substance abuse, pre-existing diabetes mellitus, disabilities which precluded participation in a physical fitness program, and planned relocation outside the study area before delivery.

Of 1610 nulliparous women, 606 were included into the study [26], and 575 participated in the present sub study (Fig. 1). The study design was cross-sectional. At inclusion, in median gestational-week 15.0 (range; 9.0– 20.0), the women answered a 43-item food frequency questionnaire (FFQ) and reported how often they currently consumed the different foods, and in retrospect how often they ate the different foods before they got pregnant. Randomization took place after the women had answered the FFQ.

## Assessment of dietary changes

The questionnaire items on fruit- and vegetable-intake have previously been used for assessing intake of FV among schoolchildren [27] and included the following six items; "vegetables at dinner", "vegetables on your sandwich", "other vegetables" (for example, carrots at lunchtime), "fruits" (apples, oranges, pears or bananas), "other fruits or berries" (fruits or berries other than apples, oranges, pears or bananas), "fruits or vegetables as snacks". The FFQ



questions were; "How often do you eat....now? and in retrospect "How often did you eat... before pregnancy?". There were ten response alternatives which were recoded into frequency of consumption ("0 = never", "0.5 = less than once a week", "1 = weekly", "2 = twice weekly",...."6 = six times weekly", "7 = daily" and "10 = several times daily"). FV consumption frequency was categorized into three groups: i)  $\leq$  1/week, ii) 2–6/week and  $\geq$ 1/day. Furthermore, FV consumption frequency was categorized into two groups: " $\geq$ 1/day" vs. "<1/p>

A test-retest reliability study was performed in a sample of 105 pregnant women who completed the presented questionnaire 2 weeks apart [28]. The six included items in this paper (both before and in pregnancy yielding 12 correlations) were found to have acceptable test-retest correlations (Pearson's correlation coefficients) ranging from r = 0.525 (p = <0.01) for the variable "other fruits before pregnancy" to r = 0.800 (p = <0.01) for "fruits before pregnancy".

## Other study variables

The questionnaire completed at inclusion also contained questions about lifestyle and background factors such as maternal educational level, pre-pregnancy BMI and age at inclusion. The following response options on level of education were; < 7 years of primary education; 7-10 years of primary education; trade school or 1-2 years of high school; completed high school; < 4 years at college/university and  $\geq 4$  years at college/university. Educational level was dichotomized into low education (not having attended college or university) and high education (having attended college or university). Height was measured, using a stadiometer (Seca Leicester, Hamburg, Germany). Pre-pregnancy weight was self-reported and used for calculation of pre-pregnancy BMI (weight/height<sup>2</sup>). In line with the World Health Organization's definition of normal weight and overweight/obese [29], we dichotomized: BMI  $< 25 \text{ kg/m}^2 \text{ vs. BMI} \ge 25 \text{ kg/m}^2$ . Maternal age was dichotomized into < 25 years vs.  $\geq$  25 years.

## Statistical methods

All statistical analyses were performed with SPSS for IBM statistical software packages version 22.0 (IBM Corporation, NY, USA). A two-sided p value of 0.05 was considered significant. Differences between responders and non-responders were tested with Pearson Chi-square test for categorical data and Student's t test for continuous variables. FV consumption and the changes in FV consumption from pre-pregnancy to median gestational week 15.0 were analysed using a linear mixed model with dichotomized FV consumption as the dependent variable [30]. Differences in pregnant

women's FV consumption might be dependent on educational level, BMI and age [8, 31–36]. Accordingly, the model included maternal educational level, BMI and age, as well as the following interaction terms: time maternal education, time BMI and time age, to investigate potential difference in changes in the consumption of FV from pre-pregnancy to median gestational week 15 between low and high educational level, BMI and age. A *p* value of the product term of less than 0.10 was defined as a significant effect.

## Results

## Sociodemographic characteristics

The inclusion of pregnant women is shown in Fig. 1. Sociodemographic characteristics of the 575 women who were included and answered the FFQ are reported in Table 1. Mean maternal age was 28.1 (SD 4.4) years, and mean pre-pregnancy BMI was 23.9 kg/m<sup>2</sup> (SD 3.8). Prepregnancy, a larger proportion of women with higher educational attainment reported higher frequency in consumption of vegetables at dinner (p = 0.01) and fruits (p = 0.04) at least once daily than women with lower educational attainment. Furthermore, a larger proportion of older women reported eating vegetables on sandwich at least daily (p = 0.01) than younger women (Table 2).

## Consumption of fruits and vegetables (FV)

Changes in FV consumption from pre-pregnancy to early pregnancy are presented in Table 2. The percentage of women eating vegetables on sandwiches (13 vs. 17%, p < 0.01), other vegetables (11 vs. 14%, p = 0.01), fruits (24 vs. 41%, p < 0.01), other fruits and berries (8 vs. 15%, p < 0.01), and fruits and vegetables as snacks (14 vs. 28%, p < 0.01) daily or more frequently increased significantly from pre-pregnancy to early pregnancy. The percentage of women who reported at least daily consumption of vegetables with dinner (22% at both time points) was stable (Table 2).

A larger proportion of older women reported a significant increase of at least daily consumption of "vegetables and fruits as snacks" from pre-pregnancy to gestational week 15 (14 vs. 33%) compared to younger women (14 vs. 23%) (interaction time age, p = 0.04). There were no significant interactions between neither BMI nor maternal education and changes in intake of FV prepregnancy to gestational week 15 (Table 2).

## Discussion

The present study showed that the proportion of women consuming FV daily or more frequently increased from pre-pregnancy to early pregnancy independent of educational level and pre-pregnant BMI. However, there was a rather strong sociodemographic gradient in the consumption of FV, as more women

	n	%
Maternal age (years)		
< 20	7	1.2
20–24	136	23.7
25–29	263	45.7
30–34	128	22.3
35+	41	7.1
BMI (kg/m <sup>2</sup> )		
19.0- < 20.0 <sup>a</sup>	60	10.4
20.0- < 25.0	347	60.3
25.0- < 30.0	125	21.8
30.0- < 35.0	30	5.2
≥ 35.0	13	2.3
Education ( $N = 574$ )		
< 7 years	0	0.0
7–10 years	9	1.6
10–12 years	74	12.9
Completed high school	97	16.9
< 4 years college/university	190	33.1
≥ 4 years college/university	204	35.5
Employment		
Employed	485	84.4
Student	50	8.7
Unemployed	22	3.8
Social welfare	11	1.9
Homemaker	7	1.2
Marital status		
Cohabiting with partner	553	96.2
Cohabiting with parents	7	1.2
Not cohabiting	15	2.6
Smoking		
Never	385	66.9
Previous	168	29.2
1–4 cig/day	13	2.3
5–9 cig/day	5	0.9
10–20 cig/day	4	0.7

**Table 1** Sociodemographic characteristics at inclusion among pregnant, nulliparous women (N = 575)

<sup>a</sup>Women had to have BMI  $\geq$ 19 kg/m<sup>2</sup> to be included in the NFFD trial

with high educational level reported the highest consumption frequencies. From pre-pregnancy to early pregnancy, the proportion of women consuming FV daily or more frequently increased significantly in the categories: "vegetables on sandwich", "other vegetables" and "fruit and vegetables as snacks". From prepregnancy to early pregnancy the highest increment in consumption frequency of FV was reported in the categories "fruits" (apples, pears, oranges or bananas) and "fruits or vegetables as snacks". Furthermore, the most frequent way of consuming vegetables was "vegetables at dinner".

A low intake of FV may be explained by a variety of factors such as cost [19], availability, familiarity, and time for preparation [37–39]. Worldwide, higher socio-economic status tends to be associated with healthier food choices [40, 41]. In line with others, we found that a high intake of FV was associated with older age [8, 32–35, 42–44] and higher educational attainments [36, 42].

Maternal diet pre-pregnancy might influence implantation, placentation and embryogenesis [45, 46]. Thus, an increase in intake of various nutrients, including protein, folate, calcium, vitamin C and vitamin D, is recommended [47]. It is a concern that the present study seems to indicate a low consumption of FV prepregnancy. Similarly, Blumfield et al. found no evidence that women trying to conceive increased their consumption on nutrient rich foods such as FV [48]. In line with our results, several studies have found that only a small proportion of women consume the recommended number of vegetable servings per day, both pre-pregnancy [48] and during pregnancy [18, 35, 36, 44, 48, 49]. A national study from Australia showed that only 10% of pregnant women reported an intake of vegetables at or above recommendations [49]. Rodriguez-Bernal et al. reported that 47% of Spanish women had an intake of vegetables which was below recommendations in first trimester of pregnancy [43], while a Finnish study found that only between 16 and 30% of pregnant women consumed the daily recommendations of FV [44].

The observed increase in proportion of women who consume FV more frequently from pre-pregnancy to early pregnancy in the present study is in line with a recent study from Singapore which found that 46 to 67% of the women increased their consumption of FV from pre-pregnancy to late second trimester of pregnancy [24]. Further, the reported large and significant increase in the consumption frequency of fruits from prepregnancy to early pregnancy is in accordance with other studies [21, 23, 24]. Crozier et al. found that intake of fruits other than citrus fruit increased from prepregnancy to gestational week 11 [21]. However, they reported little change in the overall intake of FV from prepregnancy to early pregnancy, as the proportion of women consuming less than the recommended five portions of FV was 46% pre-pregnancy and 47% in late first trimester of pregnancy [21]. Fruits are often found to be more commonly consumed than vegetables, and daily recommendations are more frequently reached in pregnancy [18, 35, 36, 48, 49] compared to vegetables. Reported fruit intake is nonetheless varied: Malek et al. reported that 56% of the pregnant women adhered to

	Pre-pregnancy		Early pregnancy <sup>a</sup>			
	%	95%CI	%	95%CI	∆ in %	<i>p</i> -value
Vegetables at dinner≥daily	22.2	17.9–26.6	22.3	17.9–26.7	0.1	0.75 <sup>†</sup>
≤ 13 years education	17.1	10.8–23.5	17.4	11.0-23.8	0.1	
> 13 years education	27.4	21.8-32.9	27.2	21.6-32.8	0.2	0.81 <sup>‡</sup>
BMI <25	20.7	15.9–25.4	21.5	16.8–26.3	0.8	
BMI ≥25	23.8	17.1–30.5	23.1	16.4–29.9	-0.7	0.39 <sup>‡</sup>
Age < 25	21.1	14.0-28.3	20.8	13.6-28.0	-0.3	
Age≥25	23.3	18.5–28.2	23.8	18.9–28.8	0.5	0.70 <sup>‡</sup>
Vegetables on sandwich ≥ daily	13.2	9.5-16.9	17.2	13.2-21.2	4.0	< 0.01 <sup>+</sup>
≤ 13 years education	13.1	7.7–18.4	18.3	12.5-24.2	5.2	
> 13 years education	13.3	8.7-18.0	16.0	10.9-21.1	2.7	0.26 <sup>‡</sup>
BMI <25	13.8	9.8–17.8	16.8	12.4-21.2	3.0	
BMI ≥25	12.7	7.0–18.3	17.5	11.3-23.7	4.8	0.40 <sup>‡</sup>
Age < 25	9.6	3.5-15.6	11.7	5.0-18.3	2.1	
Age ≥ 25	16.8	12.7-21.0	22.7	18.1–27.2	5.9	0.12 <sup>‡</sup>
Other vegetables ≥ daily	10.8	7.5-14.0	14.4	10.7-18.2	3.6	0.01 <sup>+</sup>
≤ 13 years education	9.5	4.7-14.2	12.3	6.8–17.8	2.8	
> 13 years education	12.1	7.9–16.2	16.6	11.8-21.4	4.5	0.54 <sup>‡</sup>
BMI <25	12.6	9.0-16.2	16.0	11.9-20.1	3.4	
BMI ≥25	8.9	3.8-14.0	12.9	7.1–18.7	4.0	0.83 <sup>‡</sup>
Age < 25	11.5	6.0-16.9	13.8	7.6–20.0	2.3	
Age ≥ 25	10.1	6.4-13.8	15.1	10.8–19.3	5.0	0.38 <sup>‡</sup>
Fruits <sup>b</sup> ≥ daily	23.8	19.2–28.3	41.2	36.1-46.2	17.4	< 0.01 +
≤ 13 years education	20.4	13.8-27.0	36.2	28.9-43.6	15.8	
> 13 years education	27.1	21.4-32.9	46.1	39.7-52.5	19.0	0.46 <sup>‡</sup>
BMI <25	25.9	20.9-30.8	46.1	40.6-51.6	20.2	
BMI ≥25	21.7	14.7-28.7	36.2	28.4-44.0	14.5	0.15 <sup>‡</sup>
Age < 25	20.9	13.4-28.3	38.3	29.9-46.6	17.4	
Age ≥ 25	26.7	21.6-31.8	44.1	38.4–49.7	17.4	0.99 <sup>‡</sup>
Other fruits <sup>c</sup> /berries $\geq$ daily	7.7	4.8-10.6	15.0	11.4–18.7	7.3	<0.01 <sup>+</sup>
≤ 13 years education	8.9	4.8-13.0	16.2	10.8-21.6	7.3	
> 13 years education	6.5	2.9-10.2	13.8	9.2-18.5	7.3	0.99 <sup>‡</sup>
BMI <25	9.6	6.5-12.7	16.6	12.6-20.6	7.0	
BMI ≥25	5.8	1.4-10.2	13.5	7.8–19.1	7.7	0.80 <sup>‡</sup>
Age < 25	6.7	2.0-11.4	15.2	9.1-21.2	8.5	
Age≥25	8.7	5.5-11.9	14.9	10.7–19.0	6.2	0.43 <sup>‡</sup>
Fruits/vegetables as snacks≥daily	13.9	10.2–17.6	27.9	23.1-32.6	14.0	< 0.01 +
≤ 13 years education	12.8	7.4–18.1	25.6	18.7–32.6	12.8	
> 13 years education	15.1	10.4–19.8	30.1	24.1-36.2	15.0	0.59 <sup>‡</sup>
BMI <25	15.8	11.8–19.8	31.1	25.9-36.3	15.3	
BMI ≥25	12.0	6.3–17.7	24.7	17.3-32.0	12.7	0.51 <sup>‡</sup>
Age < 25	13.5	7.4–19.6	23.0	15.2-30.8	9.5	
Age≥25	14.4	10.2-18.5	32.7	27.4-38.1	18.3	0.04 <sup>‡</sup>

**Table 2** Changes in the frequency of fruit and vegetable consumption from pre-pregnancy to early pregnancy (N = 575)

BMI Body Mass Index <sup>a</sup>gestational week 15 <sup>b</sup> apples, pears, oranges or bananas <sup>c</sup> other fruits than apples, pears, oranges or bananas <sup>†</sup>*P*-value based on repeated measure model <sup>†</sup>*P*-value Multilowar microd model including ma

\*P-value: Multilevel linear mixed model, including maternal education, BMI and age and the interaction terms: time\*education, time\*BMI and time\*age

recommendations regarding fruit intake [49], whereas in a cohort of younger Australian women 82% failed to meet recommendations [48]. One reason could be that vegetables often need more preparation and cooking than fruits. However, this discrepancy between vegetable and fruit consumption has been reported to be less pronounced or absent in areas with a traditional food culture containing more plant-based food [43].

Our finding that a higher proportion of older women increased their consumption of vegetables and fruits as snacks from pre-pregnancy to early pregnancy, compared to younger women is consistent with other studies reporting healthier food choices to be associated with increasing maternal age [8, 11, 32-35]. In the present study there were no associations between level of education and increase in the frequency of consumption of FV from pre-pregnancy to early pregnancy. Similarly we did not identify any association between BMI and increase in frequency of FV consumption. Women with higher educational level have in other studies been found to adhere to a healthier diet [18], and to consume more FV than women with lower educational level [17, 32, 35, 50, 51]. Furthermore, a healthier diet with a high content of fruit and vegetables are more commonly found among women with normal weight than those with overweight and obesity [18, 32]. Even though pregnancy is looked upon as a time were women are motivated towards positive lifestyle changes, an Australian qualitative study reported that a high proportion of pregnant women regarded pregnancy as a difficult period to change to a healthier lifestyle [52]. They point to pregnancy complications such as nausea, tiredness and cravings as possible barriers.

Most FV are high in fibre and have a low glycaemic index. Foods with lower glycaemic index produce fewer and smaller postprandial glucose episodes which may decrease subsequent hunger and total energy intake and prevent weight gain [53]. Further, FV are important sources of dietary compounds such as minerals, and a diversity of bioactive substances, including antioxidants and phytochemicals [54]. Dietary patterns comprising ample FVs are associated with decreased plasma concentrations of biochemical markers of endothelial dysfunction and inflammation [55-57]. Favourable health effects might operate through a positive modulation of the gut microbiota [58], promoting an increased bacterial richness, which has been inversely associated with insulin sensitivity and inflammatory markers [59]. Fertile women in Norway are reported to have an intake of fibre, vitamin D, folate and iron below recommended amounts [16]. Recommended daily intake of fibre is 25-35 grams per day, whereas the average intake of fibre among Norwegian women was 22 g per day in 2013 [16]. Around one in two fertile women are not aware the Norwegian Directorate of Health's recommendations for a healthy diet [16]. Increasing intake of FV both pre-pregnancy and in pregnancy are important to improve fertile women's diet. This study shows that pregnant women change to a healthier diet, although there is potential for further improvement. As pre-pregnancy diet is an important predictor for diet during pregnancy as well as for pregnancy outcome and future health for the mother and child, future interventions should focus on women planning, or at risk for, pregnancy.

## Strengths and limitations

The inclusion of women from public clinics attended by most of the pregnant women in Norway as part of the national antenatal care programme, and the high response rate are major strengths. Our data were to a large extent collected electronically, which is shown to be more valid than data collected by interviewer or paper questionnaire [60]. The present dataset has few missing data as the participants had to answer each question to progress in the questionnaire.

The FFQ used in the present study was primarily designed to capture changes in diet related to the intervention in the NFFD study and not to measure the specific or absolute intake of FV. The FFQ contained one item covering fruits with the highest intake in the Norwegian population (apples, oranges, pears or bananas) [17]. Intake of berries is low in most populations, berries are often not analysed as a separate entity, but are instead combined with fruits. In line with this, one FFQ item in the present study covered fruits or berries other than apples, oranges, pears or bananas. Further, three FFQ items covered solely vegetable consumption. However, since one FFQ-item asked about "fruits and vegetables as snacks", we were not able to describe the exact frequency of the consumption of vegetables and fruits. The rather comprehensive FFQ used in the NFFD study requires a certain level of cognitive function to complete, and might not represent the best approach for including respondents with poor reading skills. As the respondents were included in an intervention study aiming at optimising nutrition and physical activity, they might have over-reported their intake of FV.

The study was limited to nulliparous women, and was biased towards older age and higher educational attainment. Furthermore, the women in the NFFD study were mainly white European [26]. In Norway, 48% of women between 25 and 29 years had not attended university in 2011 [61], compared to 28% of the women in the present study. Mean age of Norwegian nulliparous women at delivery was 28.2 years in 2011 [62], whereas mean age at inclusion in the present study was 28.1 years. This might reduce the external validity and the reproducibility of our results.

Although the present study was done in a relatively homogenous population, participants might define FV differently. In an American study, adults from a diverse ethnic background reported significant differences on classification of a number of food groups, including FV [63], and potatoes were often included in the vegetable category [63]. The FFQ-item "vegetables at dinner", might not capture mixed vegetable dishes, and thus underestimate intake of vegetables. In line with the Norwegian Public Health dietary guidelines [15], potatoes were not included in the vegetable category in the present study. The FFQ-item on potatoes was placed before the FV items [25], minimizing the probability of reporting potatoes as vegetables. As the questionnaire was in Norwegian or English, few immigrant women attended the present study. Some immigrants are known to be at risk of low FV consumption [34], while other immigrant groups have a higher intake of vegetables than non-immigrants [34, 43].

Other limitations are the cross sectional design and the reliance on self-reported data. The data on prepregnancy diet was collected in retrospect, and thus we cannot rule out recall bias. The women who consented to participate in the NFFD trial might have been more health-conscious and more likely to adhere to a healthy lifestyle, including an increased intake of FV, than the average pregnant woman. We did not ask about motivation for changing dietary habits. The increase in FV consumption might have been due to public health recommendations or symptoms specific to pregnancy such as cravings, tiredness or nausea [64]. Since the women were recruited at their first visit to the antenatal clinic, nutritional advice from health personnel is less likely to have influenced the change. Seasonal variations have been described in intake of FV [65]. We did not take this into account. The present study was conducted in a country where a small proportion of the population is consuming the recommended amount of FV [17]. In populations with a higher intake the social gradients in consumption might have been less distinct [66, 67].

## Conclusion

From pre-pregnancy to early pregnancy we found an increase in the proportion of women consuming FV daily or more frequently. As pre-pregnancy diet is an important predictor for diet during pregnancy as well as for pregnancy outcome and future health for the mother and child, future interventions should focus on women planning, or at risk for, pregnancy.

#### Abbreviations

BMI: Body Mass Index; CI: Confidence interval; FFQ: Food frequency questionnaire; FV: Fruits and vegetables; GA: Gestational age;

MoBa: Norwegian Mother and Child Cohort Study; NFFD: Norwegian Fit for Delivery; SD: Standard deviation

#### Acknowledgements

The authors would like to thank the women who agreed to participate in the NFFD trial and the midwives at the healthcare clinic who recruited the women and provided and provided baseline data.

## Funding

The NFFD trial was financed by a grant from South-Eastern Norway Regional Health Authority. Additional funding is provided by the municipalities of southern Norway and by University of Agder. The funders had no role in design, analysis or writing of this paper.

#### Availability of data and materials

Please contact the corresponding author

#### Authors' contribution

LRS, IV and EB conceived the FFD study. MS, NCØ and EB designed the present study. MS drafted the rationale. LRS was responsible for the data collection. MS and EB carried out statistical procedures. MS drafted the paper. All the authors revised the paper critically. All authors read and approved the final manuscript.

#### **Competing interests**

The authors declare that they have no competing interests.

#### Ethics approval and consent to participate

This study was conducted according to the guidelines laid down in the Declaration of Helsinki of 1975 as revised in 2008. Research clearance was obtained from the Norwegian Regional Committee for Medical Research Ethics South-East C (REK reference 2009/429). The Fit for Delivery trial has the Clinical Trials registration: clinicaltrial.gov NCT01001689. All women participating in this study were given written information and consented to participate. They were informed of the possibility to withdraw their consent at any time without any consequences regarding care during pregnancy, birth and the postnatal period.

## **Publisher's Note**

Springer Nature remains neutral with regard to jurisdictional claims in published maps and institutional affiliations.

#### Author details

<sup>1</sup>Department of Public Health, Sports and Nutrition, University of Agder, PO Box 4224604 Kristiansand, Norway. <sup>2</sup>Department of Obstetrics and Gynaecology, Sørlandet Hospital HF, PO Box 4164604 Kristiansand, Norway. <sup>3</sup>Department of Research, Sørlandet Hospital HF, PO Box 4164604 Kristiansand, Norway.

## Received: 7 September 2016 Accepted: 24 March 2017 Published online: 04 April 2017

#### References

- Knudsen VK, Orozova-Bekkevold IM, Mikkelsen TB, Wolff S, Olsen SF. Major dietary patterns in pregnancy and fetal growth. Eur J Clin Nutr. 2008;62(4):463–70.
- McCowan LM, Roberts CT, Dekker GA, Taylor RS, Chan EH, Kenny LC, Baker PN, Moss-Morris R, Chappell LC, North RA. Risk factors for small-forgestational-age infants by customised birthweight centiles: data from an international prospective cohort study. BJOG. 2010;117(13):1599–607.
- Brantsæter AL, Haugen M, Myhre R, Sengpiel V, Englund-Ögge L, Nilsen RM, Borgen I, Duarte-Salles T, Papadopoulou E, Vejrup K. Diet matters, particularly in pregnancy-Results from MoBa studies of maternal diet and pregnancy outcomes. Norsk Epidemiologi. 2014;24:1–2.
- Hillesund ER, Overby NC, Engel SM, Klungsoyr K, Harmon QE, Haugen M, Bere E. Associations of adherence to the New Nordic Diet with risk of preeclampsia and preterm delivery in the Norwegian Mother and Child Cohort Study (MoBa). Eur J Epidemiol. 2014;29(10):753–65.
- Okubo H, Miyake Y, Sasaki S, Tanaka K, Murakami K, Hirota Y, Kanzaki H, Kitada M, Horikoshi Y, Ishiko O, et al. Maternal dietary patterns in pregnancy and fetal growth in Japan: the Osaka Maternal and Child Health Study. Br J Nutr. 2012;107(10):1526–33.

- Gluckman PD, Hanson MA, Cooper C, Thornburg KL. Effect of in utero and earlylife conditions on adult health and disease. N Engl J Med. 2008;359(1):61–73.
- Okubo H, Crozier SR, Harvey NC, Godfrey KM, Inskip HM, Cooper C, Robinson SM. Maternal dietary glycemic index and glycemic load in early pregnancy are associated with offspring adiposity in childhood: the Southampton Women's Survey. Am J Clin Nutr. 2014;100(2):676–83.
- Inskip H, Baird J, Barker M, Briley AL, D'Angelo S, Grote V, Koletzko B, Lawrence W, Manios Y, Moschonis G, et al. Influences on adherence to diet and physical activity recommendations in women and children: insights from six European studies. Ann Nutr Metab. 2014;64(3–4):332–9.
- Vujkovic M, Steegers EA, Looman CW, Ocke MC, van der Spek PJ, Steegers-Theunissen RP. The maternal Mediterranean dietary pattern is associated with a reduced risk of spina bifida in the offspring. BJOG. 2009;116(3):408–15.
- Rao S, Yajnik CS, Kanade A, Fall CH, Margetts BM, Jackson AA, Shier R, Joshi S, Rege S, Lubree H, et al. Intake of micronutrient-rich foods in rural Indian mothers is associated with the size of their babies at birth: Pune Maternal Nutrition Study. J Nutr. 2001;131(4):1217–24.
- Tryggvadottir EA, Medek H, Birgisdottir BE, Geirsson RT, Gunnarsdottir I. Association between healthy maternal dietary pattern and risk for gestational diabetes mellitus. Eur J Clin Nutr. 2016;70(2):237–42.
- 12. Liu RH. Health-promoting components of fruits and vegetables in the diet. Adv Nutr. 2013;4 Suppl 3:384–92.
- Norwegian Directorate of Health. Anbefalinger om kosthold, ernæring og fysisk aktivitet. 2014. Accessed 15 June 2016.
- World Health Organization. Global Health Risks: Mortality and Burden of Disease Attributable to Selected Major Risks. Geneva: WHO; 2009. Accessed 15 June 2016.
- Kostråd fra Helsedirektoratet. https://helsenorge.no/kosthold-og ernaring/ kostrad/fem-om-dagen. Accessed 15 June 2016.
- 16. Utviklingen i norsk kosthold. Matforsyningsstatistikk. Accessed 15 June 2016.
- Norkost 3. A Nationwide Dietary Surway Among Women and Men aged 18–70 Years (in Norwegian). [https://helsedirektoratet.no/Lists/Publikasjoner/ Attachments/301/Norkost-3-en-landsomfattende-kostholdsundersokelseblant-menn-og-kvinner-i-norge-i-alderen-18-70-ar-2010-11-IS-2000.pdf]. Accessed 2 Apr 2017.
- von Ruesten A, Brantsaeter AL, Haugen M, Meltzer HM, Mehlig K, Winkvist A, Lissner L. Adherence of pregnant women to Nordic dietary guidelines in relation to postpartum weight retention: results from the Norwegian Mother and Child Cohort Study. BMC Public Health. 2014;14(1):75.
- 19. Hall JN, Moore S, Harper SB, Lynch JW. Global variability in fruit and vegetable consumption. Am J Prev Med. 2009;36(5):402–9.
- Guenther PM, Luick BR. Improved Overall Quality of Diets Reported by Expanded Food and Nutrition Education Program Participants in the Mountain Region. J Nutr Edu Behav. 2015;47(5):421–6.
- Crozier SR, Robinson SM, Godfrey KM, Cooper C, Inskip HM. Women's dietary patterns change little from before to during pregnancy. J Nutr. 2009; 139(10):1956–63.
- Cuco G, Fernandez-Ballart J, Sala J, Viladrich C, Iranzo R, Vila J, Arija V. Dietary patterns and associated lifestyles in preconception, pregnancy and postpartum. Eur J Clin Nutr. 2006;60(3):364–71.
- Pinto E, Barros H, dos Santos SI. Dietary intake and nutritional adequacy prior to conception and during pregnancy: a follow-up study in the north of Portugal. Public Health Nutr. 2009;12(7):922–31.
- 24. Chen LW, Low YL, Fok D, Han WM, Chong YS, Gluckman P, Godfrey K, Kwek K, Saw SM, Soh SE, et al. Dietary changes during pregnancy and the postpartum period in Singaporean Chinese, Malay and Indian women: the GUSTO birth cohort study. Public Health Nutr. 2014;17(9):1930–8.
- Sagedal LR, Overby NC, Lohne-Seiler H, Bere E, Torstveit MK, Henriksen T, Vistad I. Study protocol: fit for delivery - can a lifestyle intervention in pregnancy result in measurable health benefits for mothers and newborns? A randomized controlled trial. BMC Public Health. 2013;13:132.
- Sagedal LR, Overby NC, Bere E, Torstveit MK, Lohne-Seiler H, Smastuen M, Hillesund ER, Henriksen T, Vistad I. Lifestyle intervention to limit gestational weight gain: the Norwegian Fit for Delivery randomised controlled trial. BJOG. 2016;124(1):97–109.
- Andersen LF, Bere E, Kolbjornsen N, Klepp KI. Validity and reproducibility of self-reported intake of fruit and vegetable among 6th graders. Eur J Clin Nutr. 2004;58(5):771–7.
- Overby NC, Hillesund ER, Sagedal LR, Vistad I, Bere E. The Fit for Delivery study: rationale for the recommendations and test-retest reliability of a dietary score measuring adherence to 10 specific recommendations for

prevention of excessive weight gain during pregnancy. Matern Child Nutr. 2015;11(1):20–32.

- Obesity: Preventing and managing the global epidemic. http://www.who.int/ nutrition/publications/obesity/WHO\_TRS\_894/en/. Accessed 15 June 2016.
- Hellevik O. Linear versus logistic regression when the dependent variable is a dichotomy. Qual Quant. 2009;43(1):59–74.
- Olafsdottir AS, Skuladottir GV, Thorsdottir I, Hauksson A, Steingrimsdottir L. Maternal diet in early and late pregnancy in relation to weight gain. Int J Obes (Lond). 2006;30(3):492–9.
- Crozier SR, Robinson SM, Borland SE, Godfrey KM, Cooper C, Inskip HM. Do women change their health behaviours in pregnancy? Findings from the Southampton Women's Survey. Paediatr Perinat Epidemiol. 2009;23(5):446–53.
- Northstone K, Emmett P, Rogers I. Dietary patterns in pregnancy and associations with socio-demographic and lifestyle factors. Eur J Clin Nutr. 2008;62(4):471–9.
- Volken T, Ruesch P, Guggisberg J. Fruit and vegetable consumption among migrants in Switzerland. Public Health Nutr. 2013;16(1):156–63.
- Morton SM, Grant CC, Wall CR, Atatoan Carr PE, Bandara DK, Schmidt JM, Ivory V, Inskip HM, Camargo Jr CA. Adherence to nutritional guidelines in pregnancy: evidence from the Growing Up in New Zealand birth cohort study. Public Health Nutr. 2014;17(9):1919–29.
- Wen LM, Flood VM, Simpson JM, Rissel C, Baur LA. Dietary behaviours during pregnancy: findings from first-time mothers in southwest Sydney, Australia. Int J Behav Nutr Phys Act. 2010;7:13.
- Farragher T, Wang WC, Worsley A. The associations of individual and total vegetable consumption with food mavenism, personal values, food knowledge and demographic factors. Appetite. 2016;97:29–36.
- Pessoa MC, Mendes LL, Gomes CS, Martins PA, Velasquez-Melendez G. Food environment and fruit and vegetable intake in a urban population: A multilevel analysis. BMC Public Health. 2015;15(1):1012.
- Drewnowski A, Darmon N. Food choices and diet costs: an economic analysis. J Nutr. 2005;135(4):900–4.
- Wang M, Heck K, Winkleby M, Cubbin C. Social disparities in dietary habits among women: Geographic Research on Wellbeing (GROW) Study. Public Health Nutr. 2016;19(9):1666–73.
- Irala-Estevez JD, Groth M, Johansson L, Oltersdorf U, Prattala R, Martinez-Gonzalez MA. A systematic review of socio-economic differences in food habits in Europe: consumption of fruit and vegetables. Eur J Clin Nutr. 2000; 54(9):706–14.
- 42. Arkkola T, Uusitalo U, Kronberg-Kippila C, Mannisto S, Virtanen M, Kenward MG, Veijola R, Knip M, Ovaskainen ML, Virtanen SM. Seven distinct dietary patterns identified among pregnant Finnish women-associations with nutrient intake and sociodemographic factors. Public Health Nutr. 2008;11(2):176–82.
- Rodriguez-Bernal CL, Ramon R, Quiles J, Murcia M, Navarrete-Munoz EM, Vioque J, Ballester F, Rebagliato M. Dietary intake in pregnant women in a Spanish Mediterranean area: as good as it is supposed to be? Public Health Nutr. 2013;16(8):1379–89.
- Arkkola T, Uusitalo U, Pietikainen M, Metsala J, Kronberg-Kippila C, Erkkola M, Veijola R, Knip M, Virtanen SM, Ovaskainen ML. Dietary intake and use of dietary supplements in relation to demographic variables among pregnant Finnish women. Br J Nutr. 2006;96(5):913–20.
- Picciano MF. Pregnancy and lactation: physiological adjustments, nutritional requirements and the role of dietary supplements. J Nutr. 2003;133(6): 1997S–2002.
- 46. Barker DJ, Lampl M, Roseboom T, Winder N. Resource allocation in utero and health in later life. Placenta. 2012;33 Suppl 2:e30–4.
- Gravid [https://helsenorge.no/gravid/mat-og-drikke-nar-du-er-gravid]. Accessed 2 Apr 2017.
- Blumfield ML, Hure AJ, Macdonald-Wicks LK, Patterson AJ, Smith R, Collins CE. Disparities exist between National food group recommendations and the dietary intakes of women. BMC Womens Health. 2011;11:37.
- Malek L, Umberger W, Makrides M, Zhou SJ. Adherence to the Australian dietary guidelines during pregnancy: evidence from a national study. Public Health Nutr. 2016;19(7):1155–63.
- Robinson SM, Crozier SR, Borland SE, Hammond J, Barker DJ, Inskip HM. Impact of educational attainment on the quality of young women's diets. Eur J Clin Nutr. 2004;58(8):1174–80.
- Wen LM, Rissel C, Simpson JM, Lee E, Baur LA. Maternal smoking, weight status and dietary behaviours during pregnancy: findings from first-time mothers in south-west Sydney, Australia. Aust N Z J Obstet Gynaecol. 2011;51(1):31–7.

- Sui Z, Turnbull D, Dodd J. Enablers of and barriers to making healthy change during pregnancy in overweight and obese women. Australas Med J. 2013;6(11):565–77.
- Ludwig DS. The glycemic index: physiological mechanisms relating to obesity, diabetes, and cardiovascular disease. JAMA. 2002;287(18):2414–23.
- Halvorsen BL, Holte K, Myhrstad MC, Barikmo I, Hvattum E, Remberg SF, Wold AB, Haffner K, Baugerod H, Andersen LF, et al. A systematic screening of total antioxidants in dietary plants. J Nutr. 2002;132:461–71.
- Lopez-Garcia E, Schulze MB, Fung TT, Meigs JB, Rifai N, Manson JE, Hu FB. Major dietary patterns are related to plasma concentrations of markers of inflammation and endothelial dysfunction. Am J Clin Nutr. 2004;80:1029–35.
- Nettleton JA, Steffen LM, Mayer-Davis EJ, Jenny NS, Jiang R, Herrington DM, Jacobs Jr DR. Dietary patterns are associated with biochemical markers of inflammation and endothelial activation in the Multi-Ethnic Study of Atherosclerosis (MESA). Am J Clin Nutr. 2006;83:1369–79.
- Timmermans S, Steegers-Theunissen RP, Vujkovic M, Bakker R, den Breeijen H, Raat H, Russcher H, Lindemans J, Hofman A, Jaddoe VW, et al. Major dietary patterns and blood pressure patterns during pregnancy: the Generation R Study. Am J Obstet Gynecol. 2011;205(4):337–e331-312.
- Wong JM. Gut microbiota and cardiometabolic outcomes: influence of dietary patterns and their associated components. Am J Clin Nutr. 2014;100 Suppl 1:369–77.
- Cotillard A, Kennedy SP, Kong LC, Prifti E, Pons N, Le Chatelier E, Almeida M, Quinquis B, Levenez F, Galleron N, et al. Dietary intervention impact on gut microbial gene richness. Nature. 2013;500(7464):585–8.
- 60. Hackett A. Food Frequency Questionnaires: simple and cheap, but are they valid? Matern Child Nutr. 2011;7(2):109–11.
- 61. Population's level of education 1, October 2013 [http://www.ssb.no/en/ utniv]. Accessed 15 June 2016.
- 62. FHI, Norwegian Institute of Public Health. The medical birth registry of Norway (MBRN) [http://statistikkbank.fhi.no/mfr/]. Accessed 2 Apr 2017.
- Thompson FE, Willis GB, Thompson OM, Yaroch AL. The meaning of 'fruits' and 'vegetables'. Public Health Nutr. 2011;14(7):1222–8.
- Chortatos A, Haugen M, Iversen P, Vikanes A, Magnus P, Veierod M. Nausea and vomiting in pregnancy: associations with maternal gestational diet and lifestyle factors in the Norwegian Mother and Child Cohort Study. BJOG. 2013;120(13):1642–53.
- Prasad M, Lumia M, Erkkola M, Tapanainen H, Kronberg-Kippila C, Tuokkola J, Uusitalo U, Simell O, Veijola R, Knip M, et al. Diet composition of pregnant Finnish women: changes over time and across seasons. Public Health Nutr. 2010;13(6a):939–46.
- Roos G, Johansson L, Kasmel A, Klumbiene J, Prattala R. Disparities in vegetable and fruit consumption: European cases from the north to the south. Public Health Nutr. 2001;4(1):35–43.
- Prattala R, Hakala S, Roskam AJ, Roos E, Helmert U, Klumbiene J, Van Oyen H, Regidor E, Kunst AE. Association between educational level and vegetable use in nine European countries. Public Health Nutr. 2009;12(11):2174–82.

# Submit your next manuscript to BioMed Central and we will help you at every step:

- We accept pre-submission inquiries
- Our selector tool helps you to find the most relevant journal
- We provide round the clock customer support
- Convenient online submission
- Thorough peer review
- Inclusion in PubMed and all major indexing services
- Maximum visibility for your research
  Submit your manuscript at
  www.biomedcentral.com/submit

